

Presentation of 3rd Interim Report 2006 Teleconference, November 8

Improved profitability despite tough start of 2006 and record high fuel prices



SAS

	Jul	y-September	January-September		
MSEK	2006	Change	2006	Change	
Revenues	18 035	+1 468	50 418	+4 818	
• EBITDAR	2 473	+319	4 979	+367	
▶ EBIT	1 154	+352	874	+171	
EBT bef non-recurring items	969	+350	544	+658	



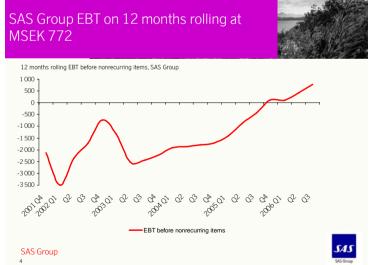
Continued positive load factor development and improved yield contributed to improved 3rd Quarter



SAS

- EBT bef nonrecurring items MSEK 969 in 3rd Quarter up MSEK 350
 - Higher load factors and improved yield
 - Favorable Business cycle
 - Continued unit cost improvement
 - Jet fuel cost MSEK 800 higher than last year
- New cost measures of SEK 2,5 billion under implementation
 68% implemented
- Mats Jansson appointed new CEO from Jan 1, 2007
- ► IPO of Rezidor Hotel Group in process

SAS Group 2





Gunilla Berg CFO



Strongest improvements in Denmark and Sweden



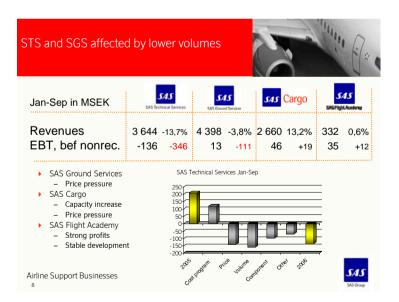
_


Jan-Sep in MSEK	5/15 Scardrawian Artines Denmark		sas Braathens		545 Scandinavian Arlines Sweden		Scandinavian Artines	
Revenues EBITDAR EBT bef nonrec. Jul-Sep in MSEK	8 094 583 -11	5,7% +299 +418	9 366 906 171	3,3% -356 -253	5 960 711 176	4,9% +520 +549	5 934 663 105	2,2% +159 +113
Revenues EBITDAR EBT bef nonrec.	2 850 262 71	8,0% +83 +139	3 243 415 155	5,8% -48 -28	1 888 197 31	6,2% +100 +124	2 245 423 250	1,3% +39 +52
SAS Scandinavian Airlines							SAS SAS Group	

Strong underlying result improvement Jan-Sep



		July	y-September	January-September			
MSEK		2006 Change		2006	Change		
▶ EBT		893	+348	149	+304		
Restructuring		50	-52	145	-35		
SAS Technical Service	es (Sola)		-	160	160		
 SAS Ground Services 	(Norway)		-	105	105		
 Gains 		-6	22	-47	92		
 Other 		32	32	32	32		
EBT bef non-recur	ring items	969	+350	544	+658		
 Cost of conflicts Pilots in Janu Cabin in April 	iary (Den./Nor.) I (Norway)			350			
• Underlying EBT		969	+350	894	+1 008		
SAS Group					SAS Group		





Strong growth in Blue1, airBaltic and Spanair. Widerøe hit by higher costs

Jan-Jun in MSEK	Spanair		widerøe Mender of the SAS Group		Blue		airBaltic	
Revenues EBITDAR EBT bef nonrec. Jul-Sep in MSEK	8 563 1 178 165	22,7% -30 0	2 203 209 4	4,1% -92 -93	1 473 93 -36	18% -66 -84	1 152 165 44	39,6% +89 +67
Revenues EBITDAR EBT bef nonrec.	3 540 636 308	11,6% -83 -10	713 57 -13	0,4% -32 -33	481 45 2	24% +3 +5	465 82 31	43,5% +30 +13
SAS Individually Branded Airlines							SAS SAS Group	





Tough start of 2006, but good traffic performance has improved results



- Tough start of 2006 Negative result effect from conflicts of appr MSEK 350
- Stabilization in 2nd and 3rd Quarters
- Improved yield
- New Business Models & Strong Market Growth
- Record cabin factor
- Cost measures of SEK 2,5 billion being implemented
- Essential to improve productivity



SAS Group 13

Stable market growth 5-10% in SAS

Outlook

- Group markets Positive yield expected for 2006
- No signs of weaker market
- Uncertainties about strength of future growth and fuel prices

SAS

